**AQUALYN<sup>TM</sup> COUNTERTOP SINK** 

Style That Works Better

**&** BARRIER FREE

VITREOUS CHINA

## AQUALYN™ COUNTERTOP SINK

- · Made from vitreous china
- Self-rimming with cutout template supplied
- · Front overflow
- Faucet ledge Shown with 4801.862 Amarilis/Heritage faucet with Triune cross handles (not included)
- □ **0475.020** Faucet holes on 8" (203mm) centers (illustrated)
- **□ 0475.920** Faucet holes on 8" (203mm) centers Less overflow
- ☐ **0476.028** Faucet holes on 4" (102mm) centers
- □ 0476.037 Faucet holes on 4" (102mm) centers
  - Extra right-hand hole
- □ 0475.035 Faucet holes on 4" (102mm) centers
  - Extra left-hand hole
- □ 0476.928 Faucet holes on 4" (102mm) centers
  - Less overflow
- **□ 0475.047** Center hole only

## **Nominal Dimensions:**

518 x 441mm (20-3/8" x 17-3/8")

# **Bowl sizes:**

406mm (16") wide 254mm (10") front to back 143mm (5-5/8") deep

# **Compliance Certifications -Meets or Exceeds the** Following Specifications:

 ASME A112.19.2M for Vitreous China Fixtures



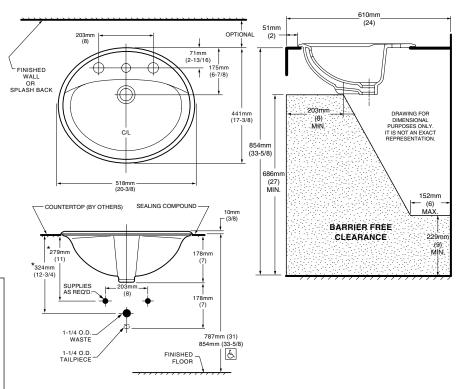
<sup>\*</sup> See faucet section for additional models available

MEETS THE AMERICANS WITH DISABILITIES ACT GUIDELINES AND ANSI A117.1 ACCESSIBLE AND USABLE **BUILDINGS AND FACILITIES - CHECK LOCAL CODES.** 

Install lavatory 864mm (34") from finished floor. Lavatory installed 51mm (2") minimum from front edge of countertop provides 686mm (27") knee clearance area.



# SEE REVERSE FOR ADDITIONAL ROUGHING-IN DIMENSIONS



### NOTES:

- \* DIMENSIONS SHOWN FOR LOCATION OF SUPPLIES AND "P" TRAP ARE SUGGESTED.
  FOR COUNTERTOP CUTOUT AND INSTALLATION INSTRUCTIONS USE
- TEMPLATE SUPPLIED WITH SINK.
  FITTINGS NOT INCLUDED WITH FIXTURE AND MUST BE ORDERED
- SEPARATELY
- SEALING COMPOUND SUPPLIED BY OTHERS.

IMPORTANT: Dimensions of fixtures are nominal and may vary within the range of tolerances established by ANSI Standard A112.19.2.
These measurements are subject to change or cancellation. No responsibility is assumed for use of superseded or voided pages.

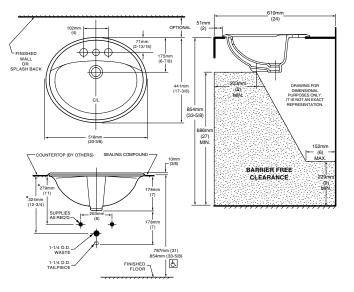


**AQUALYN<sup>TM</sup> COUNTERTOP SINK** 

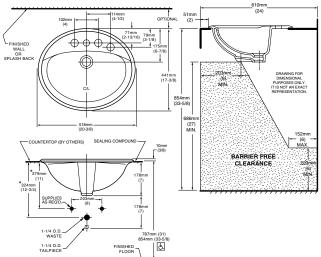
**VITREOUS CHINA** 

**BARRIER FREE** 

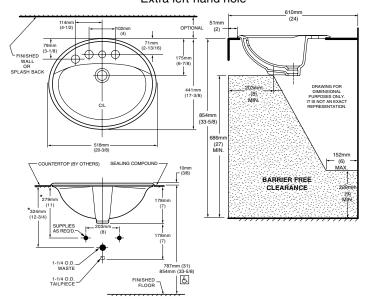
## 0476.028 Faucet holes on 4" (102mm) centers



# 0476.037 Faucet holes on 4" (102mm) centers • Extra right-hand hole



## 0475.035 Faucet holes on 4" (102mm) centers • Extra left-hand hole





MEETS THE AMERICANS WITH DISABILITIES ACT GUIDELINES AND ANSI A117.1 ACCESSIBLE AND USABLE **BUILDINGS AND FACILITIES - CHECK LOCAL CODES.** 

Install lavatory 864mm (34") from finished floor. Lavatory installed 51mm (2") minimum from front edge of countertop provides 686mm (27") knee clearance area.

## NOTES:

\* DIMENSIONS SHOWN FOR LOCATION OF SUPPLIES AND "P" TRAP ARE SUGGESTED.

FOR COUNTERTOP CUTOUT AND INSTALLATION INSTRUCTIONS USE TEMPLATE SUPPLIED WITH SINK.
FITTINGS NOT INCLUDED WITH FIXTURE AND MUST BE ORDERED

SEPARATELY

SEALING COMPOUND SUPPLIED BY OTHERS.

IMPORTANT: Dimensions of fixtures are nominal and may vary within the range of tolerances established by ANSI Standard A112.19.2.
These measurements are subject to change or cancellation. No responsibility is assumed for use of superseded or voided pages.

J44 © 2008 AS America Inc. Revised 2/08