
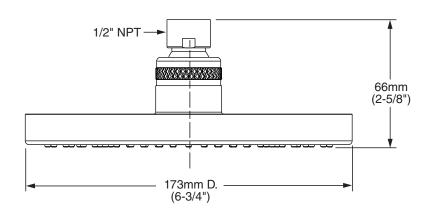


## SHOWER SYSTEMS MODERN RAIN SHOWERHEAD



#### **MODEL NUMBER:**

☐ 1660.681 6-3/4" Modern Rain Showerhead Only



#### **GENERAL DESCRIPTION:**

6-3/4" rain showerhead. Brass construction. Drenching rain spray pattern. Includes pressure compensating flow control device. Brass ball joint. Easy clean spray nozzles. 1/2" NPT connection. 2.5gpm/9.5L/min. maximum flow rate.

#### **PRODUCT FEATURES:**

**Drenching Rain Spray Pattern:** Gives the user a drenching shower similar to a rain downpour.

**Brass Construction:** Durable. Easy to clean. Ideal for prolonged contact with water.

**Pressure Compensating Flow Control Device:** Provides consistent flow over a wide pressure range.

**Easy Clean Spray Nozzles:** Easily clean lime and calcium buildup. Nozzles will not clog.

#### SUGGESTED SPECIFICATION

Showerhead shall have rain spray pattern and brass ball joint. Showerhead shall have a pressure compensating control device. Fitting shall be American Standard Model # 1660.681.\_\_\_\_.

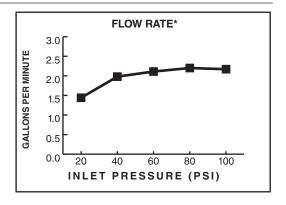


# SHOWER SYSTEMS MODERN RAIN SHOWERHEAD

### **CODES AND STANDARDS**

These products meet or exceed the following codes and standards:

**ASME A112.18.1 CSA 125.1** 



		Finish Options	
Product		Polished Chrome	PVD Satin Nickel
Number	Description	002	295
1660.681	6-3/4" Modern Rain Showerhead Only		

Showerhead Accessories				
Product Number	Description			
1660.241	Modern Shower Arm			
1660.190	12" Ceiling Mount Shower Arm			
1660.194	12" Wall Mount Right Angle Shower Arm			