$36 \times 36 \times 79 (915 \times 915 \times 2005) \bullet Fax on Demand #1151$



FEATURES

- Shower stall
- Diagonal tile
- Molded toiletry shelves
- Above-floor rough
- Slip-resistant textured bottom
- Center drain
- Gelcoat surface
- 5-year limited warranty

OPTIONS

- Grab bar reinforcement
- Factory installed assisted care grab bars
- Brass shower drain
- Shower door series LOO2

AQUATIC ADVANTAGE

- National distribution
- 5 manufacturing facilities
- Private fleet
- Centralized customer service
- Field support
- 24-hour fax-on-demand

COLOR & TRIM OPTIONS

Stock	Premium
Almond	Black
Biscuit	Mexican Sand
Bone	Sand Bar
Linen	
Sterling Silver	
White	







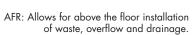
Fax on Demand #1151

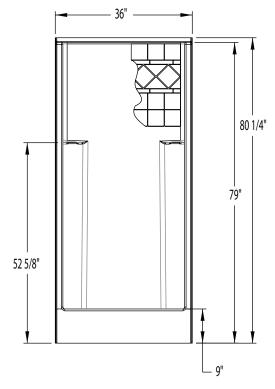
1363DTCM

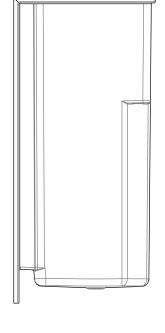
36 x 36 x 79 (915 x 915 x 2005) inches (mm)

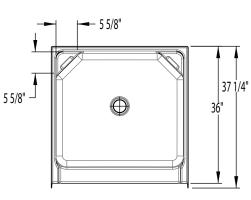












FEATURES lbs (kg)

Dimensional Tolerance ± %". Dimensions needed for site preparation should be measured from the unit. Aquatic assumes no responsibility for preparatory work.

Model #	Material	Wall Finish	Pieces	Drain	Seat	Net Wt.	Pkg. Wt.
AFR Shower #1363DTCM	Gelcoat	Diagonal Tile	1	Center	-	97 (44)	102 (46)

DIMENSIONS

Specifications	inches (mm)
Width: Overall / Net	36 (915)
Depth: Overall / Net	37 1/4 (945) / 36 (915)
Height: Overall / Net	80 1/4 (2040) / 79 (2005)
Enclosure Opening	32 (815)
Skirt Height	9 (230)
Drain Rough-In (from Back Wall)	15 % (400)
Drain Rough-In (from Side Wall)	18 (455)
Drain: Diameter / Clearance	3/4 (20) / 3 3/4 (95)

FRAMING DIMENSIONS inches (mm)

Туре	D Depth	W Width	H Height	Α	В	С
Alcove	37 ¼ (945)	36 1/8 (920)	-	Box Out	18 (455)	15 ¾ (400)

