$34 \times 34 \times 72$ (865 x 865 x 1830) • Fax on Demand #1006



FEATURES

- Shower stall
- Smooth wall finish
- Molded toiletry shelf
- Space saving design (Not listed by IAPMO or FHA)
- Slip-resistant textured bottom
- Center drain
- Gelcoat surface
- 5-year limited warranty

OPTIONS

- Grab bar reinforcement
- Factory installed assisted care grab bars
- Brass shower drain
- Shower door series LOO1

AQUATIC ADVANTAGE

- National distribution
- 5 manufacturing facilities
- Private fleet
- Centralized customer service
- Field support
- 24-hour fax-on-demand

COLOR & TRIM OPTIONS

Stock	Premium
Almond	Black
Biscuit	Mexican Sand
Bone	Sand Bar
Linen	
Sterling Silver	
White	





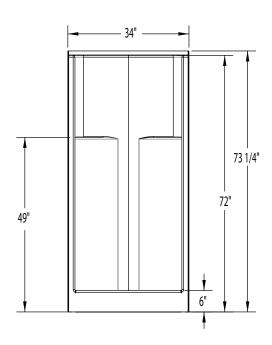


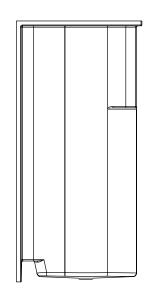
Fax on Demand #1006

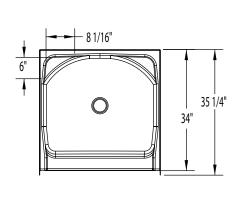
1343C

34 x 34 x 72 (865 x 865 x 1830) inches (mm)









FEATURES | Ibs (kg) Dimensional Tolerance ± 36". Dimensions needed for site preparation should be measured from the unit. Aquatic assumes no responsibility for preparatory work.

Model #	Material	Wall Finish	Pieces	Drain	Seat	Net Wt.	Pkg. Wt.
Shower #1343C	Gelcoat	Smooth	1	Center	_	86 (39)	91 (41)

DIMENSIONS

Specifications	inches (mm)
Width: Overall / Net	34 (865)
Depth: Overall / Net	35 1/4 (895) / 34 (865)
Height: Overall / Net	73 ¼ (1860) / 72 (1830)
Enclosure Opening	29 ¾ (755)
Skirt Height	6 (150)
Drain Rough-In (from Back Wall)	15 ¾ (400)
Drain Rough-In (from Side Wall)	17 (430)
Drain: Diameter / Clearance	3 1/4 (85) / 3/4 (20)

FRAMING DIMENSIONS inches (mm)

Туре	D Depth	W Width	H Height	Α	В	С
Alcove	35 ¼ (895)	34 1/8 (865)	73 ¼ (1800)	Box Out	17 (430)	15 3/4 (400)

