$36 \times 36 \times 76 (915 \times 915 \times 1930)$  • Fax on Demand #1150



### **FEATURES**

- Shower stall
- Diagonal tile
- Molded toiletry shelves
- Slip-resistant textured bottom
- Center drain
- Gelcoat surface
- 5-year limited warranty

## **OPTIONS**

- Grab bar reinforcement
- Factory installed assisted care grab bars
- Brass shower drain
- Shower door series LOO2

# AQUATIC ADVANTAGE

- National distribution
- 5 manufacturing facilities
- Private fleet
- Centralized customer service
- Field support
- 24-hour fax-on-demand

#### **COLOR & TRIM OPTIONS**

Stock	Premium
Almond	Black
Biscuit	Mexican Sand
Bone	Sand Bar
Linen	
Sterling Silver	
White	







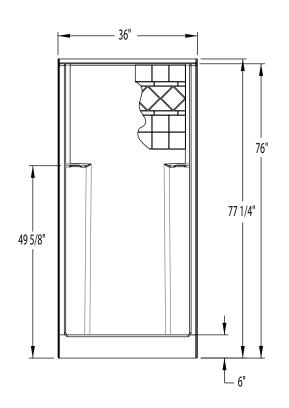
Fax on Demand #1150

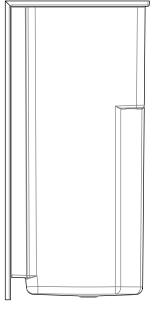
# 1363DTC

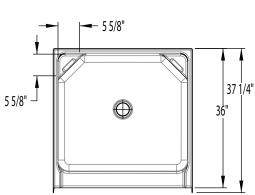
 $36 \times 36 \times 76$  (915 x 915 x 1930) inches (mm)











FEATURES Ibs (kg)

Dimensional Tolerance ± %". Dimensions needed for site preparation should be measured from the unit. Aquatic assumes no responsibility for preparatory work.

Model #	Material	Wall Finish	Pieces	Drain	Seat	Net Wt.	Pkg. Wt.
Shower #1363DTC	Gelcoat	Diagonal Tile	1	Center	-	97 (44)	102 (46)

#### **DIMENSIONS**

Specifications	inches (mm)
Width: Overall / Net	36 (915)
Depth: Overall / Net	37 ¼ (945) / 36 (915)
Height: Overall / Net	77 1/4 (1960) / 76 (1930)
Enclosure Opening	32 (815)
Skirt Height	6 (150)
Drain Rough-In (from Back Wall)	15 ¾ (400)
Drain Rough-In (from Side Wall)	18 (455)
Drain: Diameter / Clearance	3 1/4 (85) / 3/4 (20)

#### FRAMING DIMENSIONS inches (mm)

Туре	<b>D</b> Depth	<b>W</b> Width	<b>H</b> Height	Α	В	С
Alcove	37 ¼ (945)	36 1/8 (920)	-	Box Out	18 (455)	15 ¾ (400)

