Single-Flush Actuators for Wall-Hung Washdown Toilet Carrier 111.335.00.5

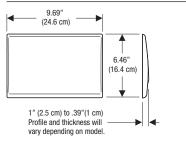


Product Specifications

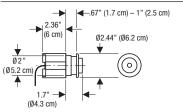
Actuators for residential concealed tank and carrier system. Actuator flush panels and Push Buttons shall be zinc die-cast, molded plastic or fabricated stainless steel and plated to guard against scratches. All components shall be compliant with applicable codes and product standards.

Dimensions

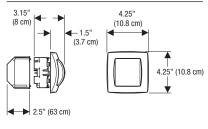
Single-Flush Actuator Plates (Fig. 1)



WC20 Round Single-Flush Push Button (Fig. 2)



HyTouch WC Square Single-Flush Push Button (Fig. 3)



Finishes

Single-Flush Actuator Plates for 111.335.00.X Toilet Carrier (IJP300. IJP300 flush tanks) (Fig. 1)

| Style | Material | Finish | Model No. |
|-------|----------------|------------|--------------|
| Mambo | Stainless Stee | Brushed SS | 115.751.00.1 |
| | | | |

| Tango | Zinc die cast | Alpine White | 115.760.11.1 |
|-------|---------------|---------------------|--------------|
| | | Polished Chrome | 115.760.21.1 |
| | | Matte Chrome | 115.760.46.1 |
| | | Oil Rubbed Bronze | 115.760.HM.1 |
| | | ForeverShine™ | 115.760.IB.1 |
| | | PVD Polished Nickel | |
| | | ForeverShine™ | 115.760.ID.1 |
| | | PVD Brushed Nickel | |

| Single-Flush Infrared Battery Actuator | | | | |
|--|---|-------------------------------|-------------|--|
| Mambo NEW | 0 | Stainless Steel Brushed SS | 115.891.00. | |

Single-Flush Push Button for 111.335.00.X Toilet Carrier

| (01 020, 0 | n ooo nasn a | alika) (i ig. 2 d a) | |
|---------------|--------------|----------------------|--------------|
| WC20 Round | Plastic | Alpine White | 115.114.11.1 |
| | | Polished Chrome | 115.114.21.1 |
| | | Brushed SS | 115.114.FW.1 |
| | | | |
| HyTouch V | C Plastic | Alpine White | 115.941.11.1 |
| Square | | Gloss-Matte** | 115.941.KA.1 |
| | | | |

^{**} Colors follow this pattern = Frame-Button Gloss = Polished Chrome

Gloss = Polished Chrome
Matte = Matte Chrome

Warranty

One-year warranty on actuator flush panels. ForeverShine™ finishes installed in residential-use applications are warranted not to corrode, tarnish or discolor for the life of the Product.

Features

- Designed to maintain appearance push after push
- Moving parts are accessible behind actuator flush panel
- Made of molded plastic, zinc die cast or stainless steel and plated
- Available in 28 designer finishes
- Initiates flush of 1.6 GPF (6 LPF)





ARCHITECT/ENGINEER APPROVAL

Job Name

Product specifications subject to change without notice.

Date Quantity

Model Specified

Variations Specified

Customer/Wholesaler

Contractor

Architect

Single-Flush Actuators for Wall-Hung Washdown Toilet Carrier 111.728.00.1

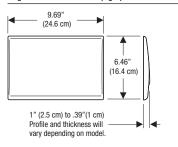


Product Specifications

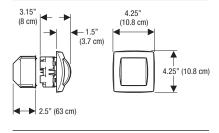
Actuators for residential concealed tank and carrier system. Actuator flush panels and Push Buttons shall be zinc die-cast, molded plastic or fabricated stainless steel and plated to guard against scratches. All components shall be compliant with applicable codes and product standards.

Dimensions

Single-Flush Actuator Plates (Fig. 1)



HyTouch WC Square Single-Flush Push Button (Fig. 2)



Finishes

Single-Flush Actuator Plates for 111.728.00.X Toilet Carrier (UP720 flush tank) (Fig. 1)

| Style | Material | Finish | Model No. |
|-------|-----------------|------------|--------------|
| Mambo | Stainless Steel | Brushed SS | 115.751.00.1 |
| | | | |



| rango | Zinc die cast | Alpine white | 115.760.11. |
|-------|---------------|--------------------------------------|-------------|
| _ | | Polished Chrome | 115.760.21. |
| | ~ 1 | Matte Chrome | 115.760.46. |
| |) [| Oil Rubbed Bronze | 115.760.HM. |
| | | ForeverShine™ PVD Polished Nickel | 115.760.IB. |
| | | ForeverShine™ PVD Brushed Nickel | 115.760.ID. |

Single-Flush Push Button for 111.728.00.X Toilet Carrier



**Colors follow this pattern = Frame-Button Gloss = Polished Chrome Matte = Matte Chrome

Warranty

One-year warranty on actuator flush panels. ForeverShine™ finishes installed in residential-use applications are warranted not to corrode, tarnish or discolor for the life of the Product.

Features

- Designed to maintain appearance push after push
- Moving parts are accessible behind actuator flush panel
- Made of molded plastic, zinc die cast or stainless steel and plated
- Available in 28 designer finishes
- Initiates flush of 1.6 GPF (6 LPF)





ARCHITECT/ENGINEER APPROVAL

Architect

Product specifications subject to change without notice.

 Geberit
 800/566-2100

 2100 S. Clearwater Drive
 Fax 847/803-5454

 Des Plaines, IL 60018
 www.geberit.us