VITREOUS CHINA TOILET 21-914

MAXWELL® 1.28 Elongated Toilet

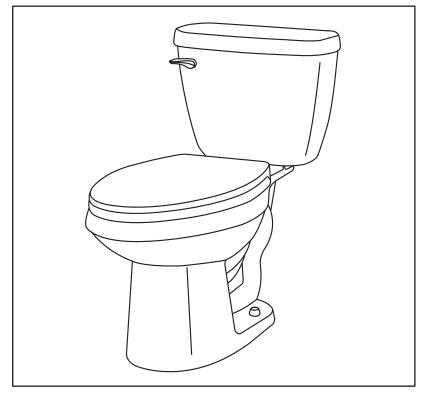
14" Rough-in

Features:

- •1.28 gpf/4.8 Lpf high efficiency two-piece toilet
- Elongated bowl
- Dual-fed siphon jet
- Pilot fill valve
- 3" flush valve
- 2" glazed trapway
- Color matched front tank lever
- Available in White
- 2 bolt caps

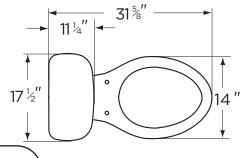
Dimensions:

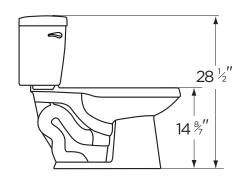
Height28 1/2"
Width17 1/2"
Depth30 1/2"
Rough-in14"
Water Surface from Rim5 7/8"
Trapway2"
Water Surface10 $\frac{5}{8}$ " x 7 $\frac{1}{8}$ "
Water Seal21/4"
Shipping Weight76 lbs



Specifications: Bowl — #21-962 Elongated Bowl Seat not included

Tank - #28-994





THIS FIXTURE QUALIFIES
ACCORDING TO ASME TEST
PROCEDURES AS A HIGHEFFICIENCY WATER CLOSET
WITH AN AVERAGE CONSUMPTION
OF 1.28 gpf (4.8 Lpf) OR LESS.





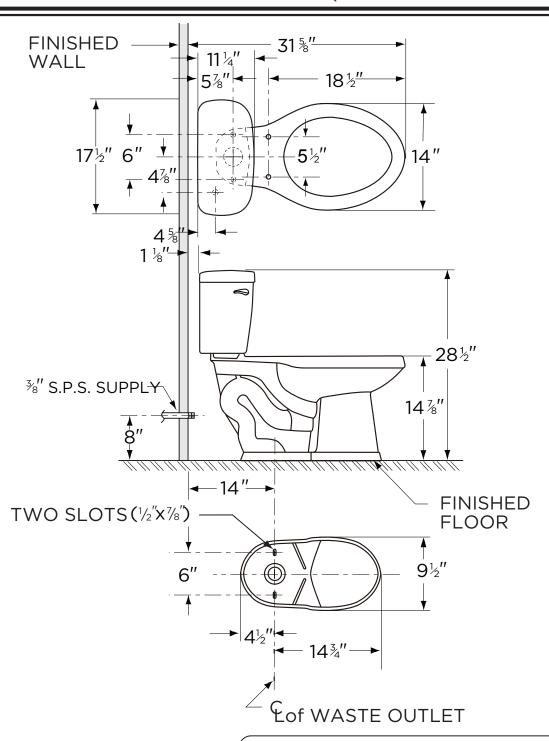


www.gerberonline.com

Job Name	
Date	
Model Specified	
Quantity	
Customer	
Contractor	
Architect/engineer	

Elongated, 14" Rough-in (Bowl 21-962 with Tank 28-994)





IMPORTANT:

Dimensions of fixtures are nominal and may vary within the range of tolerances established by ASME Standard A 112.19.2.

THIS FIXTURE QUALIFIES ACCORDING TO ASME TEST PROCEDURES AS A HIGH-EFFICIENCY WATER CLOSET WITH AN AVERAGE CONSUMPTION OF 1.28 gpf (4.8 Lpf) OR LESS.

NOTES:

All dimensions are in inches.

Illustrations may not be drawn to scale.

VITREOUS CHINA