
# Little GIANT.

## QTI PACKAGE SYSTEM



#### **Features**

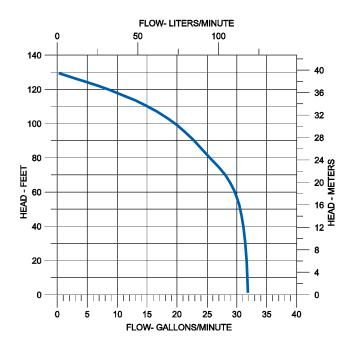
- **2** HP GP Series sewage grinder pump
- Check valve
- Control panel
- Pre-set control float switches
- Stainless Steel float bracket
- Junction box
- Basin and cover
- Basins are available in either structurally reinforced super tough polyethylene or heavy-duty fiberglass material. Simplex basins are 24" diameter, and are available in 60" and 72" depths.
- 4" Adapt-a-flex inlet
- EZ-out rail system with sealing flange, discharge pipe disconnect, stainless steel guide rails, lifting chain, ball check valve and shut-off valve (ball valve on poly versions, gate valve on fiberglass versions).
  - Easy-to-follow installation instructions

The QTI Package System is a complete Residential Sewage Grinder System that comes ready to be installed. The QTI Package Systems are pre-assembled with EZ-out rail system, pre-set control floats, all stainless steel hardware for corrosion resistance, junction box, ball check valve, and ball valve (gate valve on fiberglass models). The pump and control panel must be installed in field. This package system was designed by engineers and installers to save time and money on installation and service.

## QTI PACKAGE SYSTEM

### **Specifications**

ltem No.	Model No.	Pump Voltage	Basin Size (diameter x depth)	Basin Description	Basin Construction
520816	GP-SMPX-K	230V	24" x 60"	BS2460FG	Fiberglass
520817	GP-SMPX-K	230V	24" x 72"	BS2472FG	Fiberglass
520818	GP-SMPX-K	230V	24" x 60"	BS2460PB	Polyethylene
520819	GP-SMPX-K	230V	24" x 72"	BS2472PB	Polyethylene

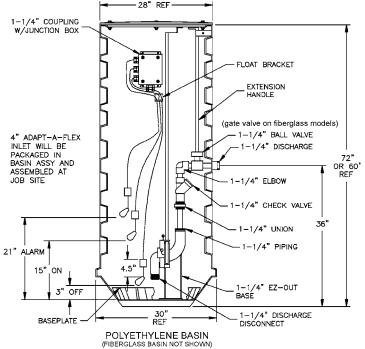


#### **QTI Basin/Cover Assemblies**

(does not include pump or panel)

QTI Basin/Cover Assemblies are pre-assembled with EZ-out rail system with sealing flange, discharge pipe disconnect, three pre-set control float switches, stainless steel float bracket, stainless steel guide rails, lifting chain, junction box, shut-off valve (ball valve on poly models, gate valve on fiberglass models) and ball check valve.

ltem No.	Model	Construction	Size
513140	BS2460FG-K	Fiberglass	24" x 60"
513141	BS2472FG-K	Fiberglass	24" x 72"
513142	BS2460PB-K	Polyethylene	24" x 60"
513143	BS2472PB-K	Polyethylene	24" x 72"





Phone: 800.701.7894 • Fax: 800.701.8046 E-mail: customerservice@littlegiant.com

www.LittleGiantPump.com