Models 9027/9127/9227 Essence™

Ariance® Oval Air Massage Bath



Features _

- 66" x 36" x 24" Oval air massage bath
- Three advanced therapy air bath systems
- Multifunctional digital controller
- Chromatherapy system Seven healing light settings with a full spectrum sequencing mode
- PerfectBack™ Multiple soothing recessed back jets with heated neck/back rest
- Heated SilentAir[™] system
- QuickDrain[™] channel system and automatic purge system
- Color-Match trim for air jets Optional finishes available
- Cable drain with matching trim (optional)
- Two pillows
- Mansfield® Limited Ten Year Warranty
- Available in standard colors (white, almond, biscuit and bone) and premium colors (British khaki, sterling silver, black and ice gray)



Model 9227

Options _

Cable Drain Metal Trim

Model #	Description		Model #	Description	
SW1319	Standard Colors		AR1335	Chrome	
SW1320	Polished Chrome		AR1336	Everbrass (PVD)	(D) (B) (C)
SW1321	Everbrass (PVD)	-	AR1337	Brushed Nickel	
SW1322	Brushed Nickel	•	AR1338	Oil Rubbed Bronze	6) 6) 6
SW1323	Oil Rubbed Bronze				

AR1200	Blower relocation kit	SWA100	Rainbow Pillow	
--------	-----------------------	--------	----------------	--



Ariance® Oval Air Massage Bath

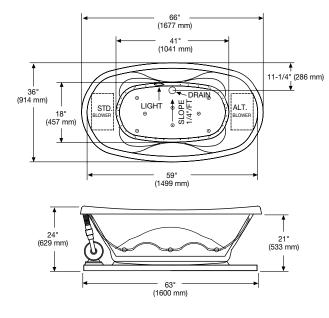


Specifications

Model #	Description	Codes/Standards
9027	66" x 36" x 24" Oval HealthTouch™ Air Massage Bath	
9127	66" x 36" x 24" Oval GentleTouch™ Air Massage Bath	Pe Per Intertek
9227	66" x 36" x 24" Oval DualTherapy™ Air Massage Bath	↓ ↓ ↓ intertek

Specification	Description	Specification	Description
Material	Acrylic, fiberglass reinforced	Number of Jets	HealthTouch - 52 perimeter, side/back air jets
Water Capacity	60 gal. (min.) / 75 gal. (max.)		GentleTouch - 48 body/foot micro air jets (8 injectors and 12 side/back jets
Construction	Self-contained, pre-plumbed air massage bath, mounted on a pre-leveled base		DualTherapy - 52 perimeter, side/back air jets and 48 body/foot micro air jets 8 injectors with 12 side/back jets)
Electrical Requirements	Health and GentleTouch – One 120v, 20 Amp, GFCI dedicated circuit DualTherapy – Two 120v, 20 Amp, GFCI dedicated circuits	On/Off Control:	Health and GentleTouch — 5-button electronic control pad DualTherapy — 10-button electronic control pad
Blower	HealthTouch & GentleTouch one variable speed, 120v, 60 Hz, 9.5 Amp,	Shipping Weight	170 lbs HealthTouch/GentleTouch 185 lbs DualTherapy
	pre-mounted DualTherapy two variable speed, 120v, 60	Floor Loading Weight	47 lbs. / sq. ft. (229 kg/m ²)
	Hz, 9.5 Amp, pre-mounted	Warranty	Limited Ten Year

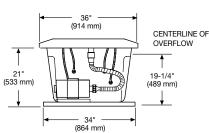
Technical Information



No apron available on this model.

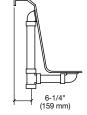
Blower locations are shown for clarity. STD - standard blower location ALT - alternative blower location.

Note: Install this product according to the installation guide



Rough-in measurements my vary 1/4" (+/-)

0



PLUMBING ROUGH-IN

INSTALLER NOTE: DUE TO THE FREEFORM SHAPE OF THIS TUB IT IS RECOMMENDED THAT THE TUB BE ON THE JOBSITE BEFORE MAKING THE FINAL CUT OUT FOR DROP IN INSTALLATION.

These dimensions are nominal and subject to change without notice.

When tested for compliance to the requirements of ASME A112.19.7M for "Whirlpool Bath Appliances" and ANSI Z124.1.2M "American National Standard for Plastic Bathtub and Shower Units", the tested units are found to comply and are acceptable for listing under IAPMO R & T.

Certified for permanent electrical connection only.

