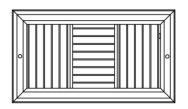


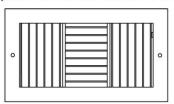
## **Residential Submittal Sheet**

945 Series

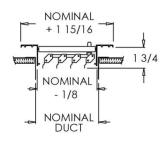
Adjustable 3 or 4-Way Register



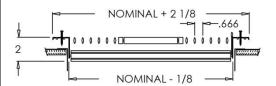
945 (Extruded Aluminum Frame)



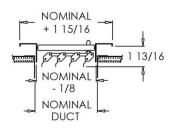
945 (Stamped Steel One Piece Frame)



945 (Extruded Aluminum Frame)



945 (Extruded Aluminum Frame)



945 (Stamped Steel One Piece Frame)

**Model:** 945

**Description:** Adjustable 3 or 4-Way Register

## Standard Features:

- Adjustable blades with lever operated steel multi-shutter damper
- Designed for ceiling or sidewall applications
- Vertical and horizontal air deflection with nylon bushings for easy adjustment and quiet settings
- Blades fully adjustable for 3 or 4-way air flow patterns
- Countersunk mounting holes for flush appearance with color matching Phillips posidrive screws
- All component parts, rivets, linkage and handle are enclosed in the valve to ensure trouble free operation
- Frames dependent on product size, refer to chart below
- Soft White

## Options:

- ☐ Lever operated Opposed Blade Damper (945-0)
- ☐ Tool operated Opposed Blade Damper (TO-945-0)
- ☐ T-20 Tamper Proof Screws

## Finishes:

## Standard Colors

- ☐ Soft White
- ☐ Driftwood Tan
- Designer Colors

  ☐ Almond
- ☐ Black Velvet
  - Black Velve
- ☐ Coffee Tan

☐ Camaro Silver

12 x 12

☐ Navajo White☐ Vanilla

☐ Bronze

## Stamped Steel One Piece Frame Sizes

- 6 x 68 x 4
- \_
- 10 x 610 x 10
- 14
  - 14 x 4 16 x 6

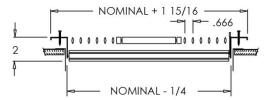
- 8x6
- 12 x 412 x 6
- 14 x 614 x 8
- 18 x 6

- 8 x 810 x 4
- 12 x 8
- 14 x 10
- 18 x 8

14 x 14

16 x 8

\*Note: Sizes not shown above use an extruded aluminum surface mount frame with signature line marks.



945 (Stamped Steel One Piece Frame)

#### **Additional Information:**

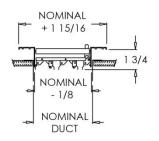
Project / Location:	Submittal Notes
Engineer:	
Architect:	
Contractor:	

Last Revised: 8/4/2017

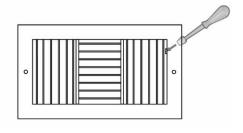


# **Residential Submittal Sheet**

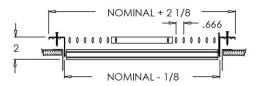
945 Series Adjustable 3 or 4-Way Register



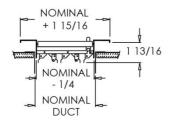
945-O (Extruded Aluminum Frame)



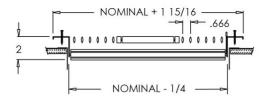
Tool Operated OBD (TO-945-0)



945-O (Extruded Aluminum Frame)



945-O (Stamped Steel One Piece Frame)



945-O (Stamped Steel One Piece Frame)

### **Additional Information:**

Project / Location:	Submittal Notes
Engineer:	
Architect:	
Contractor:	

Last Revised: 8/4/2017