TOTO_® LT587

Undercounter Lavatory

FEATURES

- 19" x 15"
- Vitreous china
- ADA compliant
- Concealed front overflow
- Mounting assembly complete with installation template, mounting screw set and sealing compound

MODELS

 LT587 (#01, #03, #12)

COLORS/FINISHES

 Standard #01 Cotton #03 Bone #12 Sedona Beige

CODES/STANDARDS

- Meets and exceeds ASME A112.19.2/CSA B45.1
- Certifications: IAPMO(cUPC), State of Massachusetts, City of Los Angeles, and others
- Meets ADA guidelines and ANSI A117.1 requirements when countertop is installed 864mm (34") from finished floor and lavatory is installed 205mm (8-1/8") minimum from front edge.





PRODUCT SPECIFICATION

The undercounter lavatory shall be made of vitreous china. Lavatory shall be 19" in length and 15" in width. Product shall be with overflow and lavatory shall include mounting assembly. Lavatory shall be ADA compliant. Lavatory shall be TOTO Model LT587_____.

Undercounter Lavatory

SPECIFICATIONS

• Waste 1-1/4" O.D.

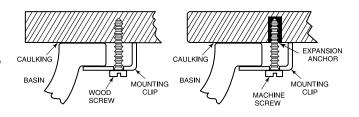
Size
Basin
21-1/4"W x 17-1/4"D
19"W x 15"D

Warranty
One Year Limited Warranty

Material Vitreous chinaShipping Weight 19.5 lbs.

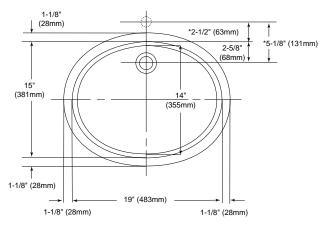
Shipping Dimensions 18-1/2"L x 22"W x 8-1/8"H

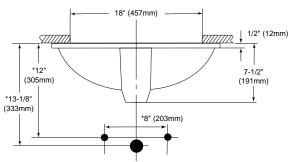
INSTALLATION NOTES



WOOD COUNTER INSTALLATION

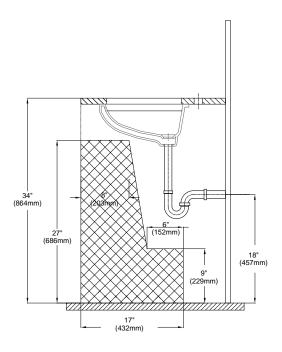
MARBLE SLAB INSTALLATION





*Suggested Dimension

ADA Compliance Check



TOTO_®

These dimensions and specifications are subject to change without notice