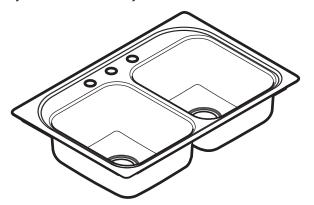


Buy it for looks. Buy it for life.®



Specifications

Model Number	Faucet Holes	Depth- Inches (left bowl, right bowl)	Drain Placement	Model Specified
G202153	3	7	Center	
G202154	4	7	Center	
G202133	3	8	Center	
G202134	4	8	Center	
G202334	4	9, 7	Center	

SINK DESCRIPTION

- · 2000 Series double bowl drop-in sink
- · 20 gauge stainless steel, Brushed finish
- · Center drain, 1 to 4 faucet holes as indicated
- · U-channel mounting system, hardware included
- SoundSHIELD sound absorbing system

CUT OUT DIMENSIONS

 32 3/8" x 21 3/8" with 3/8" corner radius. Tolerance of plus or minus 1/16" is acceptable

STANDARDS

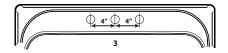
 Third party certified by IAPMO to meet ASME A112.19.3/CSA B45.4 and all applicable specifications referenced

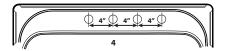
WARRANTY

 Limited lifetime warranty against material or manufacturing defects to the original consumer purchaser

Faucet Hole Configurations

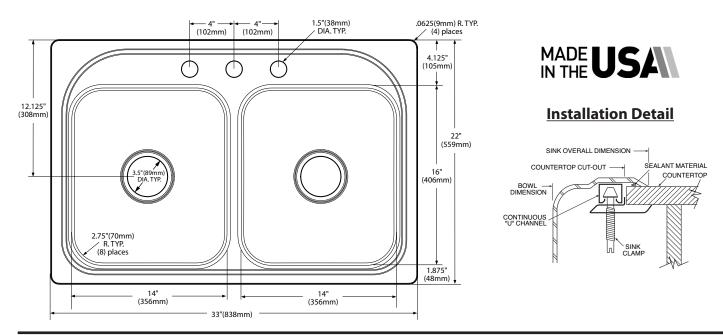
1-1/2" (38mm) diameter faucet holes 4" (102mm) Center





CRITICAL DIMENSIONS

(DO NOT SCALE)



FOR MORE INFORMATION CALL: 1-800-BUY-MOEN

www.moen.com