The Model MB24 & MB26 Modular Box systems are designed to securely contain a Woodford Model 24 or 26 wall faucet in mild climate area commercial buildings.

The MB24 includes a light weight, high impact, composite box that is stubbed out of a frame or masonry wall. After the wall is finished, a heavy 14 gauge stainless steel door and fascia assembly is screwed into the box to create a durable, secure access and an attractive front.

Two lock styles are available:

- Loose Tee Key (requires a furnished Tee Key to engage a recessed square lock stem to operate)
- Key Cylinder Lock (with (2) keys)

Complete the Modular Box system by choosing a reliable Woodford Model 24P or 26P with either ½" or ¾" NPT inlet options. These faucets are intended for irrigation purposes in mild climate areas.

SPECIFICATIONS:

- NIDEL® Model 34HF Anti Siphon Vacuum Breaker
- 3/4" male hose thread
- ASSE Standard 1011 approved
- Listed by IAPMO
- Canadian Standards Association
- No spray back



- 50HF Backflow Preventer Pat. Pend.
- ASSE 1052 Approved
- Listed by IAPMO
- Field Testable
- Two Independent Check Valves
- Drains automatically when hose is removed
- No spray back



Model

Model

24P-1/2 or 24P-3/4

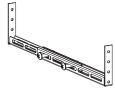
FEATURES Common to all faucets:

- · Chrome exterior finish
- · EPDM packing prevents leaking
- · Adjustable packing nut brass nut with deep stem guard
- · Standard "O" size seat washer
- Standard polycarbonate wheel handle and loose tee key
 - Óptional metal wheel handle
- Max Pressure: 125 p.s.i.
- Max Temperature: 120° F

RK-Bracket - Sold Separately

Bracket may be used to mount or support the box in a stud wall. Hole centers are provided on back of box for drilling (2) 9/32" holes.

Bracket extends from 10" to 19".



For Installation Instructions go to www.woodfordmfg.com or call 1-800-621-6032

Mild Climate Wall Faucets Modular Box



MB24 & MB26



All MB24 models include Model 24 Faucet, Composite Box, Stainless Steel Door & Fascia

MB24-1/2	Includes Tee Key Lock
MB24-3/4	Includes Tee Key Lock
MB24-1/2-K	Includes Key Cylinder Lock
MB24-3/4-K	Includes Key Cylinder Lock

All MB26 models include Model 26 Faucet, Composite Box, Stainless Steel Door & Fascia

MB26-1/2	Includes Tee Key Lock
MB26-3/4	Includes Tee Key Lock
MB26-1/2-K	Includes Key Cylinder Lock
	Includes Key Cylinder Lock

Modular Box Components

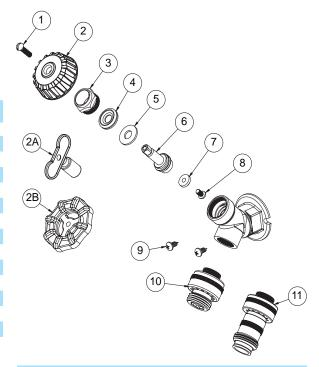
See Rough-In Dimensions on reverse side.



Rev. 03/10 Form No. MB24.101



MODEL MB24 & MB26 PARTS LIST		
ITEM	PART#	DESCRIPTION
1	30121	Handle Screw - Nickel
2	30120	Wheel Handle - Clear
2A	50009	Tee Key
2B	30106	Wheel Handle - Metal
3	30109	Packing Nut - chrome
4	30247	EPDM Packing
5	30105	Packing Support Washer
6	30104	Operating Stem
7	30008	Washer
8	30009	Washer Screw
9	30151	Fascia Screws (2)
10	34HF-CH	34HF Vacuum Breaker for Model 24
11	50HF-CH	50HF Backflow Preventer for Model 26
	RK-24	Chrome Repair Kit (Includes items 1-8)





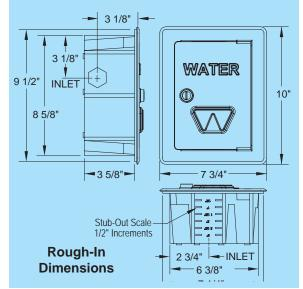


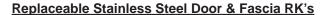
MB24BX & MB24BX-K models include:

Composite Box, Stainless Steel Door & Fascia Only

MB24BX Includes Tee Key Lock MB24BX-K Includes Key Cylinder Lock

- · Shipped in individual cartons
- Shipping Weight: 3 lbs-3 oz





RK-24MBDR & RK-24MBDR-K models include:

Stainless Steel Door & Fascia Only

RK-24MBDR Includes Tee Key Lock **RK-24MBDR-K** Includes Key Cylinder Lock

- Shipped in individual cartons
- Shipping Weight: 2 lbs-3 oz





RK-24MBDR

RK-24MBDR-K

Manufactured under one or more of the following patents and patents pending: U.S. Patents: 3,414,001; 3,543,786; 4,178,956; 4,316,481; D216,790; D216,791; D277,365; D277,366; Canada Patents: 822,458; 852,529; 865,995

For more information contact... WOODFORD MANUFACTURING COMPANY

2121 Waynoka Road, Colorado Springs, Colorado 80915 • Phone: (800) 621-6032 • Fax: (800) 765-4115 To view our complete product line visit: www.woodfordmfg.com or email: sales@woodfordmfg.com A Division Of WCM Industries, Inc.