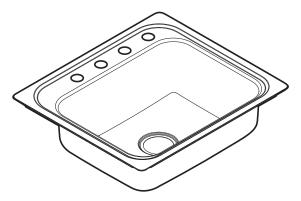


Buy it for looks. Buy it for life.®



# **Specifications**

Model Number	Faucet Holes	Depth- Inches	Drain Placement	Model Specified
G201961	1	7	Center	
G201962	2	7	Center	
G201963	3	7	Center	
G201964	4	7	Center	

### **SINK DESCRIPTION**

- · 2000 Series single bowl drop-in sink
- · 20 gauge stainless steel, Brushed finish
- · Center drain, 1 to 4 faucet holes as indicated
- · U-channel mounting system, hardware included
- · SoundSHIELD sound absorbing system

#### **CUT OUT DIMENSIONS**

• 24 3/8" x 21 3/8" with 3/8" corner radius. Tolerance of plus or minus 1/16" is acceptable

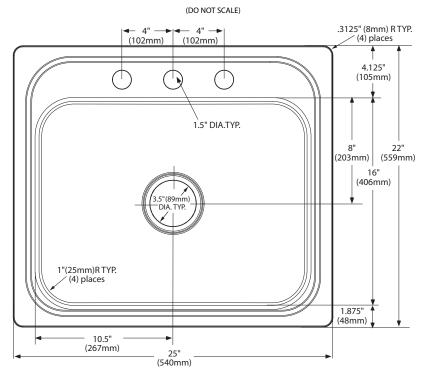
#### **STANDARDS**

 Third party certified by IAPMO to meet ASME A112.19.3/CSA B45.4 and all applicable specifications referenced

#### **WARRANTY**

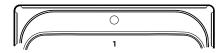
 Limited lifetime warranty against material or manufacturing defects to the original consumer purchaser

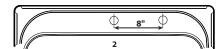
## **CRITICAL DIMENSIONS**

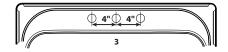


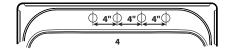
## **Faucet Hole Configurations**

1-1/2" (38mm) diameter faucet holes 4" (102mm) Center



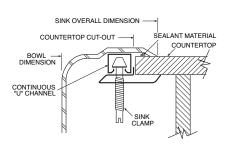








### **Installation Detail**



03/QZ015 SPC13K6 5000017443 Palescel 01

FOR MORE INFORMATION CALL: 1-800-BUY-MOEN

www.moen.com