_								
CONFIDENTIAL	PROPERTY OF			PART NUMBER:	380-0008		REV.:	В
	$\mathbb{R}(\mathbb{C})$ SP	ECIF	ICATIONS	ECM NUMBER:	5093560		SHEET:	1 of 2
BLOOMINGTON	I, MINNESOTA			ENGINEER:	Orion Goe		DATE:	07-03-2014
PRODUCT:	Breakout, Parts, T5			SAP DESCRIPTION:	Breakout, Par	ts, T5		
WEIGHT:	0.02 lbs	FINISH:	N/A	ORIGINATING LOCATION:	RIVERSIDE	SIMILAR TO:	N/A	
TOLERANCE: All dims in inches	±.010	SCALE:	N/A	CONTROLLED SOURCE:	XXX (If YES	, see information	at bottom	of sheet)
SPECIFICA	TIONS:			SOURCE.				
For Web pu	blication only.							
. с. т.с. ра								
CONTROLLES	O SOURCE INFORMATION	ON D		ALTERNATE	· CLICCECTED O	OURCE INFORMA	ATION IZ	1
VENDOR:	SOURCE INFORMATI			VENDOR:	SUGGESTED SC	JURGE INFORMA	ATION L	
ADDRESS: CITY/STATE/Z	ηρ.			ADDRESS: CITY/STATE/ZI	p.			
PHONE NUME	BER:			PHONE NUMBE MFG PART No.	ER:			
CONTACT:	J			CONTACT:				
			SEE REVISION SHEET F	FOR DESCRIPTION OF	F CHANGE			

F05-0010 Issued: 07/11/2013 File: i:\eng\Specs

CONFIDENTIAL PROPERTY OF
TROJRO.
BLOOMINGTON, MINNESOTA

SPECIFICATIONS

PART NUMBER:

380-0008

BLOOMIN	GTON, MINNESOTA	OI EOII IOATIONO	r	NUMBER:	
	I	REVISION SHEET			Annroyed
Rev.	ECM No.	Description of Change	Drafter	Date	Approved By
Α	509XXX	RELEASE Rev A FOR PRODUCTION.	macasnz		
В	5093560	Add T5 RapidSet to Breakout. Release to Rev. B for Production	macasnz	07-03-1	4 Orion God



Count on it.

Parts Catalog

T5 Series Sprinklers

Model No. T5 Series Sprinkler

Ordering Replacement Parts

To order replacement parts, please supply the part number, the quantity, and the description of each part desired.

Understanding Reference Numbers

Each identified part in an illustration has a reference number. The reference number for a part also appears in the parts list, along with other information about the part.

This catalog uses two special reference number formats, one to indicate parts in a service assembly and another to indicate the quantity of a given part in an illustration.

Service Assembly Reference Numbers

Parts in service assemblies have reference numbers in the form a:b. The a represents the reference number of the entire service assembly and the b represents a sequential number unique to each part within the service assembly.

For example, a wheel assembly might be identified by reference number 6, the tire by 6:1, the valve by 6:2, and the wheel by 6:3. When you order the assembly identified by reference number 6, you receive all parts identified by reference numbers 6:1,6:2, and 6:3. However, you may also order any part individually. Reference numbers of this type appear in illustration and in parts lists.

Reference Numbers Indicating Quantity

In an illustration, if a reference number indicates more than one part, the reference number has the form nX y. The n represents the quantity of the part, the X is the multiplication symbol, and the y represents the reference number.

For example, in an illustration, the reference number 2X 37 means that two of the parts identified by reference number 37 are indicated.

List of Abbreviations

AR: as required ASM: assembly

BBC: blade brake control

BHTF: button head thread forming

CARR: carriage

CCW: counter clockwise

CW: clockwise
DEG: degrees

DPA: Dual Point Adjustment **ECM:** electronic control module

EXT: external
FH: flat head
GA: gauge
HD: heavy-duty
HF: hex flange
HH: hex head

HHF: hex head flange

HHFTF: hex head flange thread

forming

HJ: hex jam

HLH: hex lag head

HOC: height-of-cut

HP: high pressure

HSBH: hex socket button head HSFH: hex socket flat head HSH: hex socket head HWH: hex washer head

HWHTF: hex washer head thread

forming

HYD: hydraulic
LH: left hand
LP: low pressure

LPG: Liquefied Petroleum Gas

NI: nylon insert

NPTF: national pipe thread fine

PFH: phillips flat head **PPH:** phillips pan head

PPHTF: phillips pan head thread

forming

PRH: phillips round head PTH: phillips truss head PTO: power-take-off

RH: right hand

ROPS: roll-over protection system

RRB: rear roller brush
SFH: slotted fillister head
SHH: slotted hex head

SHWH: slotted hex washer head

SPH: slotted pan head **SQH**: square head

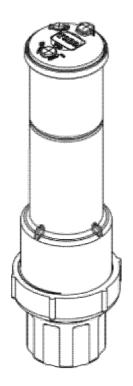
SRH: slotted round head

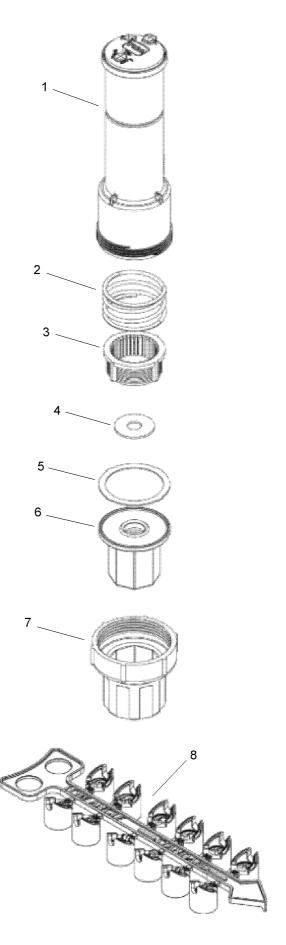
STD: standard
TAP: self tapping
TTH: torx truss head

Contents

T5 Shrub	4
T5 and T5 RapidSet, Lawn	6
T5 High-Pon	۶

T5 Shrub



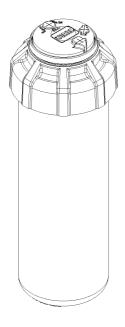


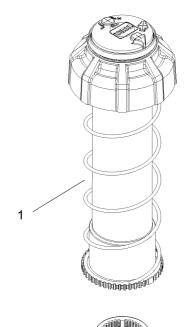
T5 Shrub (continued)

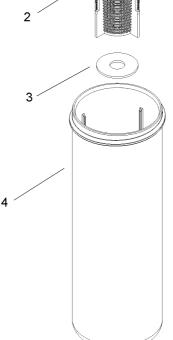
Rei	. Part Number	Qty.	Description	Ref.	Part Number	Qty.	Description
1		1	Shrub Body Assembly	5	9-5211	1	Seal
			(Order Finished Good T5S)	6	102-0577	1	Threaded Insert, 3/4" & 1/2",
			A				Com
2	102-0579	1	Check, Spring	7	89-8305	1	Base, Shrub
3	102-0575	1	Screen	8	102-6499	1	Nozzle Tree
4	89-7561	1	Seal, Check, Com		102-7194		Adjustment Tool ●■

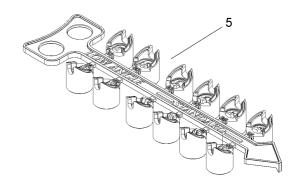
[●] SERVICE ITEMS
▲ Not serviced separately

T5 and T5 RapidSet, Lawn





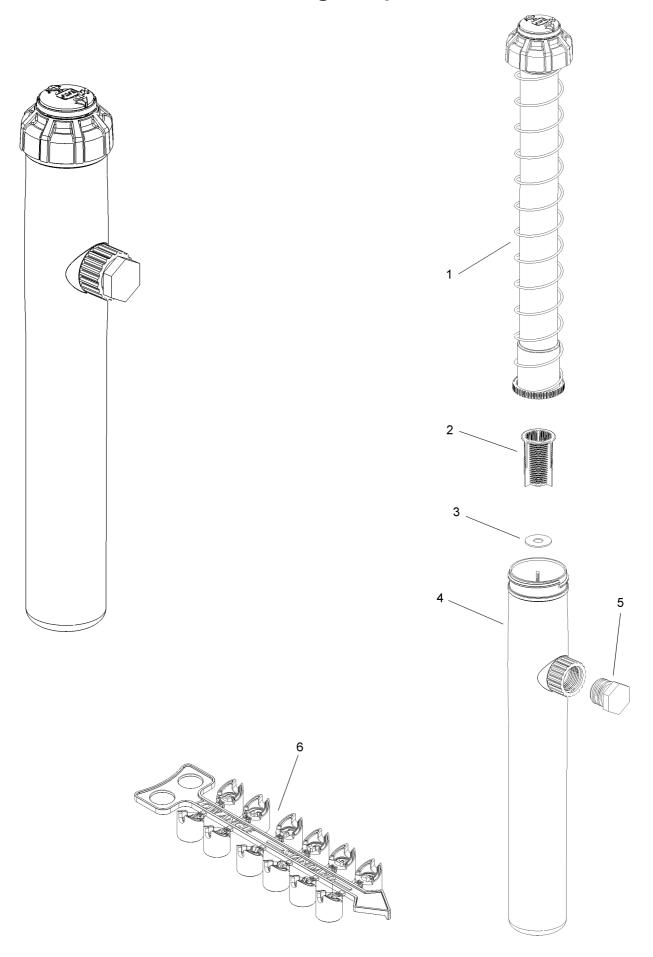




T5 and T5 RapidSet, Lawn (continued)

Ref.	Part Number	Qty.	Description	Ref.	Part Number	Qty.	Description
1		1	Riser Assembly (Order	4	102-6349	1	Body
			Finished Good T5P Or	5	102-6499	1	Nozzle Tree
			T5-Rs [rapidset]) ▲		102-7194		Adjustment Tool ● ■
2	102-6358	1	Screen				•
3	89-7561	1	Check Seal (Optional, Not Included With The Riser Assembly)				

T5, High-Pop



T5, High-Pop (continued)

Ref.	Part Number	Qty.	Description	Ref.	Part Number	Qty.	Description
1		1	Riser Assembly (Order	4	102-6501	1	Body
			Finished Good T5HP) ▲	5	363-3779	1	Plug, 3/4" Npt Male
2	102-6358	1	Screen	6	102-6499	1	Nozzle Tree
3	89-7561	1	Check Seal (Optional, Not Included With The Riser Assembly)		102-7194		Adjustment Tool ●■

Notes:

Notes:



Count on it.