MOEN

Buy it for looks. Buy it for life.®

SINK DESCRIPTION

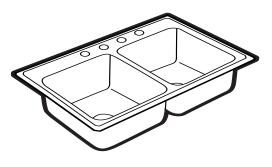
- Manufactured of 22 gauge, type 301 nickel-bearing stainless steel
- Two bowls are 14" x 16" x 8"
- The sink ledge has four fixture mounting holes, 1-1/2" in diameter and 4" on center
- Has two 3-1/2" diameter recessed drain openings
- Soundshield undercoating maximizes sound deadening and inhibits condensation
- The exposed surfaces are polished to a lustrous satin tone finish
- Includes all necessary mounting hardware

CUT OUT DIMENSIONS

 Cut out dimensions are 32-3/8" x 21-3/8", with a 1-1/2" corner radius. A tolerance of plus or minus 1/16" is acceptable

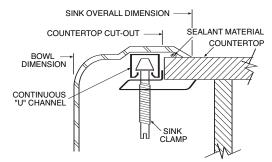
WARRANTY

• Warranted for five years against material or manufacturing defects

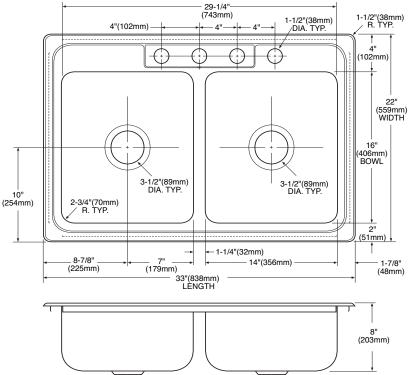


Specifications

Excalibur[®] Double Bowl Kitchen Sink Model: 22867 (EDE-3322-4-8)



Installation Detail



CRITICAL DIMENSIONS

(DO NOT SCALE)