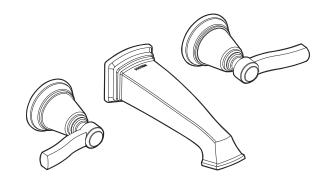


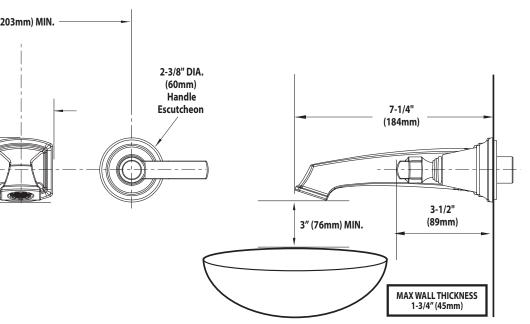
# Specifications



# **ROTHBURY**<sup>™</sup> **Two-Handle Wall Mount Faucet**

Model: TS6204 series **Valve:** 9400





## **CRITICAL DIMENSIONS**

(DO NOT SCALE)

#### **DESCRIPTION**

- Metal construction with various finishes identified by suffix
- Designed to be installed through 2, 1-1/4" and 1, 1" min. dia. holes 8" on center
- 1/2" copper connections
- Adaptable for non-8" centers

### **OPERATION**

- Maximum handle rotation angle is 90° to full on for either handle
- Rotate hot side counterclockwise to open and clockwise to close
- Rotate cold side clockwise to open and counterclockwise to close **FLOW**

## Flow is limited to 1.5 gpm max (5.7L/min) at 60 psi

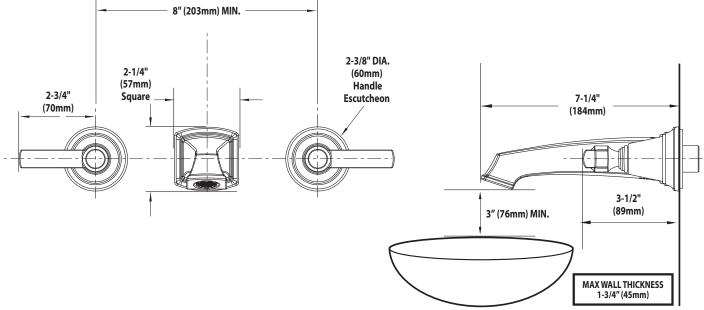
#### **CARTRIDGE**

1224 cartridge design nonmetallic/nonferrous and stainless steel material **STANDARDS** 

- Third party certified to WaterSense® CSA B-125.1, ASME A112.18.1 and all applicable requirements referenced therein including NSF 61/9
- Contains no more than 0.25% weighted average lead content
- Complies with California Proposition 65 and with the Federal Safe Drinking Water Act
- ADA (for handles

#### WARRANTY

- Lifetime limited warranty against leaks, drips and finish defects to the original consumer purchaser
- 5 year warranty if used in commercial installations



FOR MORE INFORMATION CALL: 1-800-BUY-MOEN www.moen.com

4/11