

Buy it for looks. Buy it for life.®

There is more than 1 version of this model. Page down to identify the version you have.

### DESCRIPTION

- · Metal construction with various finishes identified by suffix
- Flexible supplies with 3/8" compression fittings
- · Includes metal pop-up waste assembly
- Includes optional 3 hole deck plate (escutcheon)
- Designed to be installed through 1, 1-1/8" min. dia. hole

### **OPERATION**

- Pivot action lever style handle
- Features a pivoting spout with self-centering feature
- Temperature controlled through 100° arc of handle travel

### **FLOW**

Flow is limited to 1.5 gpm max (5.7 L/min) at 60 psi

### **CARTRIDGE**

1255™ Duralast™ cartridge


### **STANDARDS**

- Third party certified to WaterSense,® CSA B125.1, ASME A112.18.1, and all applicable requirements referenced therein including NSF 61/9
- Contains no more than 0.25% weighted average lead content
- Complies with California Proposition 65 and with the Federal Safe Drinking Water Act
- ADA for lever handle

### WARRANTY

- Lifetime limited warranty against leaks, drips and finish defects to the original consumer purchaser
- 5 year warranty if used in commercial installations

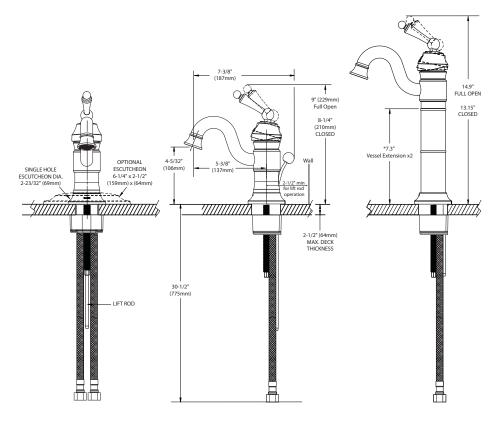
# Specifications



## WATERHILL™ Single-Handle Lavatory Faucet

Models: S411 series
\* Use S115 Extension Kit forVessel Sink Applications





### **CRITICAL DIMENSIONS**


(DO NOT SCALE)

FOR MORE INFORMATION CALL: 1-800-BUY-MOEN www.moen.com



Buy it for looks. Buy it for life.®

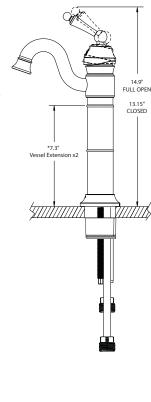
# Specifications



## WATERHILL™ Single-Handle Lavatory Faucet

Models: S411 series
\* Use S115 Extension Kit forVessel Sink Applications





### DESCRIPTION

- Metal construction with various finishes identified by suffix
- 1/2" IPS connections will accept standard ball nose connection for 3/8" tubing
- Includes metal pop-up waste assembly
- Includes hot and cold temperature indicator
- Includes optional 3 hole deck plate (escutcheon)
- Designed to be installed through 1, 1-1/8" min. dia. hole

#### OPERATION

- Pivot action lever style handle
- Features a pivoting spout with self-centering feature
- Temperature controlled through 180° arc of handle travel

### **FLOW**

 Flow is limited to 1.5 gpm max (5.7 L/min) at 60 psi, for products made before October 2008 flow is limited to 2.2 gpm max. (8.3 L/min)

#### CARTRIDGE

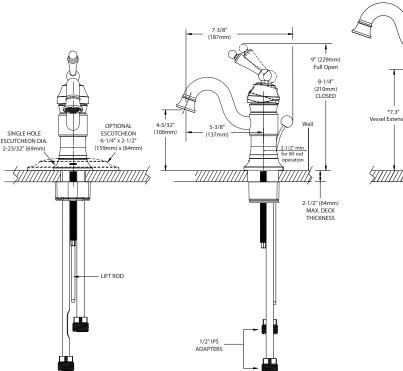
 1225 cartridge design with nonmetallic/nonferrous and stainless steel materials

### **STANDARDS**

- Certified to ANSI/NSF 61/9
- Contains no more than 0.25% weighted average lead content
- Complies with California Proposition 65 and with the Federal Safe Drinking Water Act
- ADA 🔥 for lever handle

### WARRANTY

- Lifetime limited warranty against leaks, drips and finish defects to the original consumer purchaser
- 5 year warranty if used in commercial installations



**CRITICAL DIMENSIONS** 

(DO NOT SCALE)

FOR MORE INFORMATION CALL: 1-800-BUY-MOEN www.moen.com