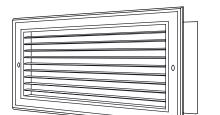
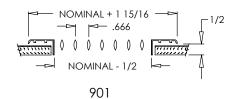


Commercial Submittal

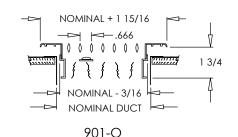
Single Deflection Adjustable Aluminum Blade Grille (blades parallel to longest dimension)

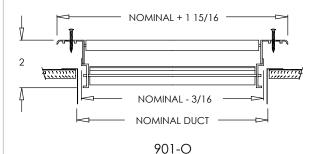
MODEL: 901











Standard Features:

- Single deflection surface mount grille with adjustable airfoil blades
- Blades are parallel to longest dimension
- · Extruded aluminum surface mount frame with signature line marks
- Provides 2-way airflow on one plane
- · Nylon bushings on adjustable blades prevent metal on metal rattle
- Countersunk mounting holes with color matching Phillips Posidriv screws
- Rust resistant pre-coat with durable powder finish
- Soft White

Options:

Recessed screwdriver operated Opposed Blade Damper (901-0) 2" ADC compliant round collar with bead for ease of installation (square sizes only)

Heavy Duty (5/8" frame depth utilized)

MRI Compatible

Insect Screen

Fractional, exact I.D. and O.D. sizes

T-20 Tamper Proof Screws

Finishes:

STANDARD COLORS Soft White

> Driftwood Tan Mill Finish

DESIGNER COLORS

Black

Bronze Storm Gray

Cement Gray Satin Anodized Aluminum Paint Coffee Tan

Warm White

☐ Glossy White

Additional Information:

Project / Location:	
Engineer:	
Architect:	
Contractor:	