



GENERAL

#14 gauge, type 304 (18-8), stainless steel multiple station wash sink. 1-1/2" (38mm) wide inward sloping top channel rims, with 2" (51mm) flat apron. Full length 10" (254mm) high backsplash. Rim corners are square, slanted front. Exposed surfaces are hand blended to a uniform lustrous satin finish. Furnished with wall hangers and stainless steel support brackets.

(CHECK MODEL SPECIFIED)

☐ EWMA6020C

☐ EWMA7220C

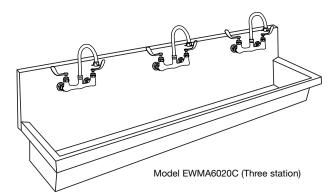
FURNISHED COMPLETE WITH:

SUPPLY: **LK940GNO8T4H**. (Three) chrome plated mixing faucet with 4" (102mm) wrist blade handles, swing 8" (203mm) high gooseneck spout, vandal-resistant,

anti-hose aerator.

DRAIN: **LK18B**. Stainless steel perforated strainer grid. 1-1/2" (38mm) O.D. x 4" (102mm) stainless steel

tailpiecè.



FOLLOWING MODELS DO NOT INCLUDE SUPPLY AND DRAIN:

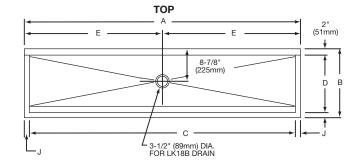
□ EWMA6020

□ EWMA7220

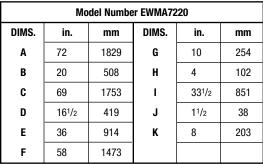
SPECIFY FAUCET DRILLINGS AND LOCATION. (See other side for standard faucet hole drilling configurations.)

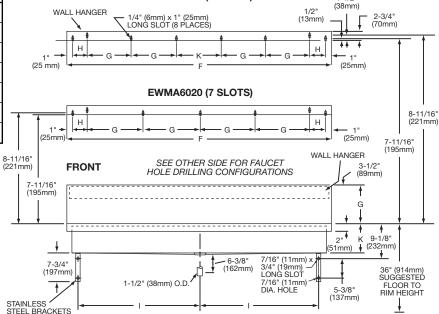
DIMENSIONS

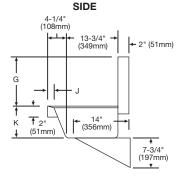
Model Number EWMA6020					
DIMS.	in.	mm	DIMS.	in.	mm
Α	60	1524	G	10	254
В	20	508	Н	4	102
C	57	1448	ı	271/2	699
D	16 ¹ / ₂	419	J	11/2	38
E	30	762	K	8	203
F	50	1270			



EWMA7220 (8 SLOTS)





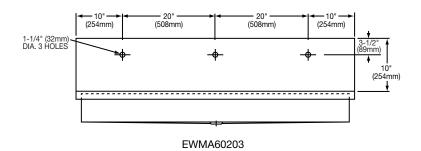


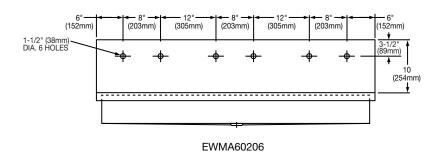
In keeping with our policy of continuing product improvement, Elkay reserves the right to change product specifications without notice.

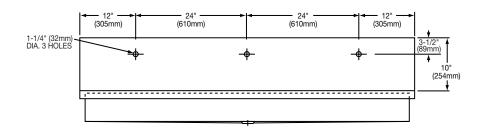
1-1/2



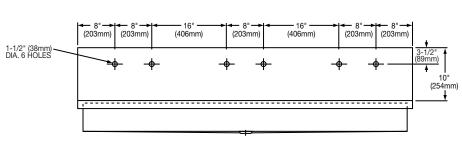
HOLE DRILLING CONFIGURATIONS







EWMA72203



EWMA72206