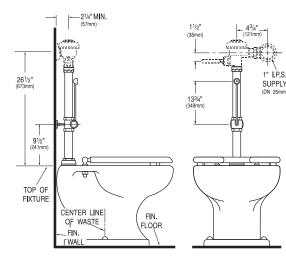
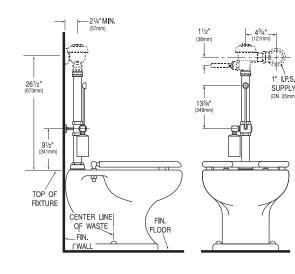


DV-110



DV-115



© Copyright 1997 SLOAN VALVE COMPANY Printed in U.S.A.

Slimline[®] Bedpan DV-110 Washer Diverter DV-115 Assemblies

for ADA Installation Height

Description

Slimline® Bedpan Washer Diverter Assembly for use in retrofit installations where Flushometers currently are installed. Installation meets ADA height requirements.

Models

DV-110 ADA Installation Height
DV-115 ADA Installation Height with Deoseptic Unit

Specifications

Bedpan Washer Diverter Assembly for use with Flushometer with the following features:

- Solid One-piece Body Construction
- Counter Balanced Pivot Assembly
- Solid Brass Spray Arm
- High Back Pressure Vacuum Breaker with One-piece Bottom Hex Coupling Nut
- Wall Support, Spud Coupling and Flange for 11/2" Top Spud
- Vacuum Breaker to be molded from PERMEX[™] rubber compound for Chloramine resistance
- Installation height complies with ADA requirements

Diverter Assembly ONLY. Does NOT include Flushometer.


Variations

BG Bio-Gard[™] Spray Arm

R Includes 1" I.P.S. Elbow (to raise existing water supply rough-in) and Pipe Support

See Accessories Section of Sloan catalog for details on these and other Flushometer variations.





SLOAN VALVE COMPANY • 10500 SEYMOUR AVE. • FRANKLIN PARK, IL 60131 PHONE: 1-800 982-5839 • FAX: 1-800 447-8329 • http://www.sloanvalve.com